



Innovator Home Program Launch Webinar

ISMP Canada LTC Faculty


May 8th, 2024





Zoom Meeting Platform

- Maximize the Zoom window
- Set appropriate volume



MEETING IS RECORDED

Recording will be available on ISMP Canada Website





Land Acknowledgement

We acknowledge we are hosted on the lands of the Mississaugas of the Anishinaabe, the Haudenosaunee Confederacy and the Wendat. We also recognize the enduring presence of all First Nations, Métis and the Inuit peoples.¹ We are grateful to live, work and play on this land and we want to contribute to the implementation of the Truth and Reconciliation Commission's eight health-related Calls to Action.

Nous tenons à souligner que nous sommes accueillis sur le territoire traditionel des Mississaugas, des Anichinabés, des Haudenosaunees et des Wendats. Nous voulons également reconnaître la pérennité de la présence des Premières Nations, des Métis et des Inuits. Nous sommes reconnaissants de vivre, de travailler et de jouer sur ce territoire et nous voulons contribuer à la mise en œuvre des huit appels à l'action de la Commission de vérité et de réconciliation en matière de santé.

Find your land acknowledgement at <u>https://native-land.ca/</u> ^{1.} https://www.tdsb.on.ca/Community/Indigenous-Education/Resources/Land-Acknowledgement





Welcome



THANK YOU Long-term care Nurses!

It's National Nursing Week! Thank you for your dedication and commitment to medication and patient safety.



Ο

A Trusted Partner

Strengthening medication safety through timely learning, sharing, and acting to improve health care.

ISMP Canada is a national, independent, not-for-profit organization that purposefully partners with organizations, practitioners, consumers, and caregivers to advance medication safety in all healthcare settings.



For over 20 years...



qρ

We synthesize knowledge by collecting, aggregating, and analyzing data on medication safety from practitioners, consumers, caregivers, and others.

Act

We partner to implement, sustain, and evaluate medication safety improvements in practice.

∽് Shar<u>e</u>

We disseminate lessons learned with compelling, actionable, evidence-informed recommendations across the health system.



Through our continuing partnership with the Ministry of Long-Term Care, ISMP Canada is pleased to announce the launch of the next phase in the *Strengthening Medication Safety in Long-Term Care* initiative!





Greetings

Lori Coleman Director,

Long Term Care Response Branch, Long Term Care Policy Division, Ministry of Long-Term Care

İmp



Thank you for becoming Innovator Homes and working to improve medication safety for your Residents & Families!

Through this program, all participating Homes will increase their awareness and understanding of the safety of their medication management processes. In addition, there will also be improvements in the local capability and capacity to implement quality improvement projects!







Goals and Approach

5 Key Components of the Program

Innovator Home Program Requirements

Feedback and Advice: Trailblazer Homes Transitioning to Innovator Homes!





Objective

The overall aim of the initiative is to strengthen medication management by providing support (tools, training, and education) to LTC homes in order to **reduce the risk of adverse outcomes for LTC residents**





Improve safety of LTC medication management systems and reduce the risk of adverse outcomes for residents due to medication errors and incidents. Including:

- Reduce the number of adverse events such as falls and hospitalizations
- \circ Reduce the risk of medication errors in handoffs in care
- Reduce the number of medication errors and incidents



Approach

Up to 100 Innovator Homes

Spread & scale!

52 Trailblazer Homes

Building momentum

10 Champion Homes

Testing, validating and refining





Targeted tools, education, facilitation and coaching across 5 areas

For more information: https://ismpcanada.ca/resource/ltc/







Approach: 6-Month Program

MSSA-LTC & Medication Safety Indicators Quality Improvement Skills Incident Analysis Skills Resident & Family Engagement Self-Assessment MedRec Quality Audit Self-Assessment

Submission of Indicator Data

Submission of an Incident Analysis Self-Assessment Implementation of one Med Safety QI Project to address a priority at your Home!

Safe Medication Management Capability and Capacity





ISMP Canada Faculty



Carolyn Hoffman, RN, BScN, MN, CEO



Dr. Michael Hamilton, BSc, BEd, MD, MPH, CCFP, Medical Director



Melissa Sheldrick, BA Soc, MSc Ed, Patient and Family Advisor



Alice Watt, RPh, BScPhm Senior Medication Safety Specialist



Rajiv Rampersaud, RPh, Pharm D, Medication Safety Specialist



Anurag Pandey, MASc, Quality Improvement Consultant



Ali Shahzada, MEng, LSSMB Quality Improvement Consultant



Christina Jeong. RN,BScN, GNC(C) Project Manager



Dr. Andrea Moser MD, MSc, CCFP (COE), FCFP, CMD Medical Advisor

Measuring and Evaluating Medication Safety







Why Measure?

- Understand to what degree we are meeting our targets for safety and quality
- Identify elements of care we do well
- Highlight areas of care where more work needs to be done
- Monitor progress of a safety or quality initiative

What do we use to measure?

• Indicators are the items or elements of a process that we measure.





There are four core medication safety indicators that will provide you with an evaluation and understanding of the safety and effectiveness of your medication-related processes.





1. Monthly medication incident data beginning January 1, 2024, and ongoing, classifying them according to one of four categories.	 Incident data can be obtained from your incident records or reporting platform, your Pharmacy Service Provider, and from Leadership of the Home. Harm <u>can be broadly defined as physiologic, social, spiritual, or financial.</u>
i. Near miss	Near Miss : An incident that did not reach the patient, also referred to as a "good catch" or "close call."
ii. No harm iii. Harm	No Harm : An incident that reached a resident, but no harm resulted.
iv. Death	Harm : An incident that resulted in harm to the resident. Death: An incident that contributes to the death of the resident.





2. Monthly number of incidents that involved high-alert medications.	•	High-Alert Medications are those that carry an increased risk of resident harm when used incorrectly.
	•	Typical High-Alert Medications are those referred to in the High- Alert Medications Model Policy, available at: <u>Model Policy 2 for</u> <u>Testing: High-Alert Medications</u> or in ISMP Canada's <u>Canadian</u> <u>High-Alert Medication List</u> .
3. Monthly number of resident transfers to emergency department	•	Although estimates vary, up to 20% of emergency department transfers of residents may be due to harm from medications. ¹





- 4. Use of Antipsychotics
- a. Monthly number of residents with dementia prescribed antipsychotics for any reason
- Monthly number of residents prescribed antipsychotics without a diagnosis of psychosis

Number of residents in your Home

 Antipsychotic use in long-term care homes is a widely endorsed target for improvement, given that in many cases, the risks may outweigh their benefits and is a well-established indicator for monitoring the appropriate prescribing of antipsychotics in longterm care homes.



Core Indicator Worksheet

А	B C D	E	F	G	Н	1	J	K	L	М	N	0
	Innova	ntor Home	Indicator	Workshee	et	Ver 2.0						
	Home Name:						Year:	2024				
	Number of Beds:							_				
		Medicati	on Incidents					Other Inc	licators			
		Month	No Harm	Near Miss	Harm	Death	Total	Month	Number of incidents that involved high- alert medications (refer to your organization's high alert medication list)	Number of resident transfers to emergency department	Monthly number of residents with dementia prescribed antipsychotics for any reason	Monthly number of residents prescribed antipsychotics without a diagnosis of psychosis
		Jan	8	4	5	4	21	Jan	9	7	9	6
		Feb	4	7	1	8	20	Feb	10	7	2	10
		Mar Apr	9 5	9	2	0	20 26	Mar Apr	3 10	8	7	1 3
		May	0	10	4	2	16	May	2	5	6	9
		Jun	4	0	4	10	18	Jun	7	5	6	4
		Jul	4	3	4	9	20	Jul	6	5	6	4
		Aug	9	9	7	7	32	Aug	2	4	3	2
		Sep	5	7	8	9	29	Sep	2	9	3	3
		Oct	2	0	5	9	16	Oct	5	10	4	10
		Nov	8	3	6	10	27	Nov	9	6	3	7
		Dec	6	8	2	4	20	Dec	3	10	7	9
				Medicatio	on Incidents					Medication Sa	fety Indicators	
		35							12			
		30			\sim				10	٨		
		25					\wedge		8	$ \land \land $	\frown	
		20		\mathbf{i}		\rightarrow			6 × 1	$\times V $		
		15				\sim				X / X - X		
									4			\sim
		10	~	\sim	~~~~~~~~~~~~~~~~~~~~~~~~~~~~~~~~~~~~~~~		\sim		2	V V		
		5 📈	\sim	\sim			\sim		0			
		0		\		\sim			Jan Feb Ma	r Apr May Jun	Jul Aug Sep	Oct Nov Dec
		Jan	Feb Mar	Apr May Ju	n Jul Aug	Sep Oct	Nov Dec			Incidents		
			Near Miss	-No Harm	Harm —	Death — To	tal		Residents on Ai	ntipsychotics	Residents on Antipsycho	otics without Psychosis





Medication Safety Self-Assessment for Long-Term Care (MSSA-LTC)



Medication Safety Self-Assessment[®] for Long-Term Care

Canadian Version III



Line Set Medication Provider Canada Institute for Safe Medication Provider Canada Institute pair for statements







Medication Safety Self-Assessment® for Long-Term Care

Canadian Version III

MSSA-LTC – Canadian Version III

- Launched in 2021
- Self-assessment tool used to evaluate safety of medication management systems in long-term care homes

Purpose:

- Create a **baseline** measurement
- Identify opportunities for improvement
- Monitor progress over time





- Includes 176 items divided into 18 "Key Element" sections
- Completed by interdisciplinary team
- Results are submitted into an online portal
- User Guide: <u>https://www.ismp-</u> <u>canada.org/download/LTC/MSSA-LTC-</u> <u>User-Guide-27Jul2021.pdf</u>

Sectio	n A: General
Ι.	Resident and Family Engagement and Partnership
II.	Care Team
III.	Communication of Medication Information
IV.	Medication Therapy Monitoring
V.	Medication Labelling
VI.	Medication Storage and Distribution
VII.	Medication Administration
VIII.	Medication System Technology
IX.	Medication Devices
Χ.	Work Environment
XI.	Quality Improvement and Risk Management

Section B: High-Alert Medications

XII.	General Strategies for Safety with High-Alert Medications
XIII.	Anticoagulants
	Insulin
	Methotrexate for Non-Oncologic Use
	Opioids
	Oral Anti-Cancer Drugs (Chemotherapy)
	Parenteral Infusions



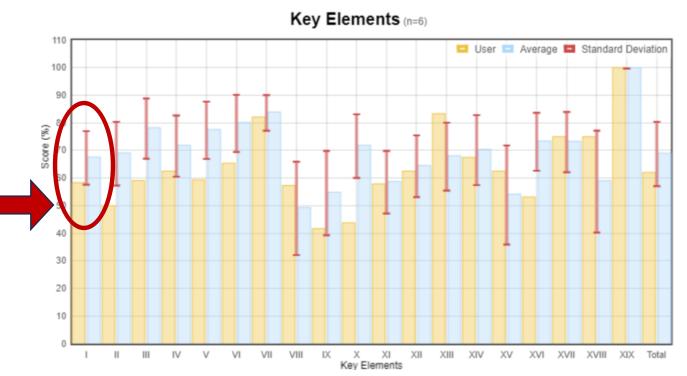






Use Graphs to identify:

- Key Elements below the average aggregate
- Core characteristics below the average aggregate
- High-priority areas and selfassessment items





MSSA-LTC – Worksheet

Appendix: Innovator Home Workbook

Appendix A: MSSA-LTC Worksheet

Please complete this form and return to ISMP Canada at LTC@ismpcanada.ca by July 17, 2024

Ensure completion of the following items for your Home's MSSA-LTC results:

- Submit MSSA-LTC results into the online portal
- Print and/or save a copy of the MSSA-LTC results (e.g., save as PDF file)
- Share copies of the MSSA-LTC results with relevant team members to support further analysis of the results

Reflect on your MSSA-LTC results with Med safety Team to identify opportunities for improvement. To help answer the following questions, use the "Graph Results" tool in the online portal. Note that this graph shows your Home's results in yellow bars, while the aggregate dataset (data from all MSSA-LTC users) is represented by blue bars.

- Did any Key Element section(s) score below the average of aggregate dataset?
 Yes No
 If Yes, which Key Element(s)? (If multiple, consider the 3 lowest-scoring).
- Did any Core Characteristic section(s) score below the average of aggregate dataset? Yes No If Yes which Core Characteristic(s)? (If multiple, consider the 3 lowest-scoring).
- Based on the lowest scoring Key Element and Core Characteristic sections, what are
 potential opportunities for improvement at your Home? Consider up to 5 areas that
 are highest priority.

23

thening
afety in
erm Care

ILWO

- An additional survey credit will be provided to Ontario Homes in mid to late June 2024
- Use your most recently completed MSSA-LTC results to complete the Worksheet with your team to identify:
 - Opportunities for improvement
 - An area of focus for your Home's quality improvement project
- Submit your completed MSSA-LTC Worksheet by July 17, 2024





For more information: https://ismpcanada.ca/resource/ltc/resident-and-family-engagement/

<u>This Photo</u> by Unknown author is licensed under <u>CC BY-ND</u>.



Resident and Family Engagement Self-Assessment

Examine ISMP Canada resources

Share learning with the team

Review MSSA-LTC Engagement Questions and hear resident and family perspectives on medication management at your home





Resident and Family Engagement Self-Assessment

Complete this worksheet and return by July 17, 2024.

Appendix D: Resident and Family Engagement Self-

Assessment

Please complete this form and return to ISMP Canada by July 17, 2024

1. Our team examined the following resources (check all that apply):

Toolkit
 Resident and Family Survey
 Video and handout for residents and families

2.Review your MSSA-LTC results in Key Element 1 Core Characteristics 1 & 2 and administer sections of the resident and family engagement survey.

3. What is the highest priority opportunity for improvement in resident and family engagement in medication management at the Home

Briefly describe your answer here:



Medication Reconciliation (MedRec) Quality Self-Assessment

Innovator Homes will assess their MedRec Quality processes by...

- Perform a MedRec Quality audit of 10 residents admitted or re-admitted to the Home within the last 6 months
- ✓ Review your answers to the relevant MSSA-LTC Questions: 6.8
 − 6.12 (inclusive)
- Review your MedRec policy the ISMP Canada model MedRec
 policy is a helpful support for this step
- ✓ Take either the MedRec & BPMH eLearning module (20 minutes) or the full-day MedRec & BPMH virtual facilitated workshop. (at least 1 member of the team)
- ✓ Deadline to submit worksheet Appendix E: July 17th, 2024.



Learn from the Champion/Trailblazer homes: https://ismpcanada.ca/resource/ltc/homeimprovement-stories



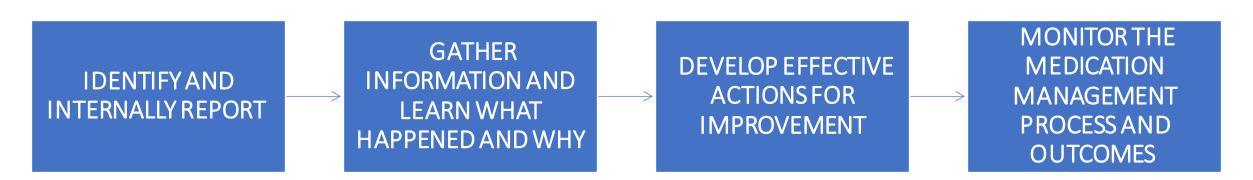


Why is Incident Analysis Essential for Improving Medication Safety in LTC?

There are many ways that medication issues or incidents can occur in the delivery of long-term care services.

To address this, each Home needs a standardized process to:







Building Skills for Effective Incident Analysis



 Step 1 - at least one representative from each Innovator Home will attend the ISMP Canada Incident Analysis for LTC Online Workshop

Upcoming Workshop dates: May 30, June 6 and June 13


Canadian Incident Analysis Framework, p. 26





Step 2 - Review your answers to the applicable MSSA-LTC Questions

- Are the responses still **accurate**? Where are your **scores 2 or less** (sometimes, rarely or not implemented)?
- Based on your review, what are most important areas where further work at the home would be helpful?







Step 3 - Consider the following additional questions:

- Can any staff providing medications and/or prescribers complete and submit a medication incident form in your home?
- Can your pharmacist/pharmacy team share their incident report with the Home when an error at the pharmacy reached a resident?
- Do staff/prescribers receive feedback on their incident reports?
- . Is it clear what medication incidents will be **further analyzed** and how?

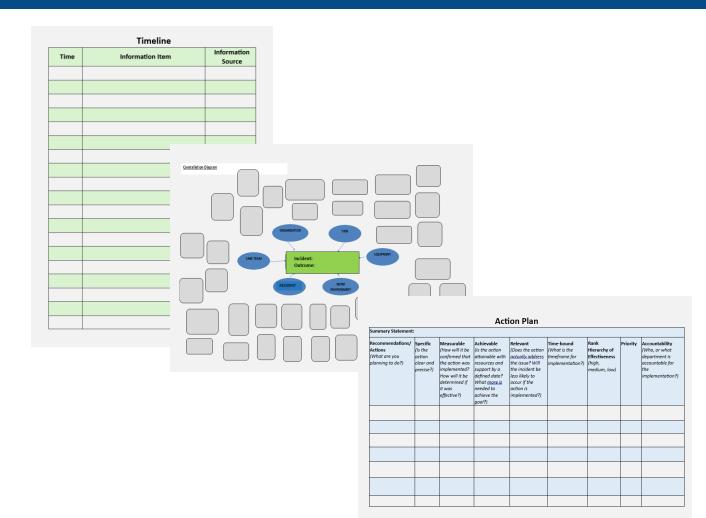




Incident Analysis Self-Assessment

Step 4 – Complete one system medication incident analysis

- Submit one de-identified system incident analysis summary using the templates provided at the workshop to ISMP Canada
- ISMP Canada Faculty can help you with the analysis and documentation







Incident Analysis Self-Assessment

Step 5 – Consider all your incident analysis self-assessment findings and finalize your 3 most important areas for improving medication incident reporting and learning at your home

1.	
2.	
3.	

Appendix F: Medication Incident Reporting and Learning Self-Assessment

Please complete this form and return to ISMP Canada.

1. Our team has completed the following (select all applicable).

- At least one person from the Home has participated in the ISMP Canada Incident Analysis for LTC Workshop (see Innovator Home Calendar for dates)
- Reviewed MSSA-LTC Questions: Q1.6, 5.3, 5.4, 8.15, 12.3, 22.6, 22.7, 23.1, 23.2, 23.3, 23.4, 23.6, 23.7, and 24.2; determined if answers are still accurate; and, determined the three highest priority areas where further work would be helpful at the home. Consider those MSSA-LTC responses receiving a score of 2 or less (sometimes, rarely, or not implemented) and other information that you assess as important for your Home.
- a. b.

с.

2. Answer the following additional questions.

a. Can any staff providing medications and/or prescribers complete and submit a medication incident form in your home?

Yes or No Do you think it would be important to work on this goal?

b. Can your pharmacist/pharmacy team share their incident report when an error at the pharmacy reached a resident?
Yes or No Do you think it would be important to work on this goal?

Complete the Incident Analysis Worksheet and submit all related materials by July 17, 2024







Putting it all together

- Use information from the Indicators, the MSSA-LTC results, and the 3 other targeted self-assessments, to finalize a list of key areas of vulnerability/opportunity
- Use this information to plan:
 - Continued investigation
 - Ongoing/additional monitoring
 - Decide on a priority topic for implementing a QI project at the home





Quality Improvement (QI)

Why is important to follow a structured methodology (the QI method) to make improvements?

Without it, we have a tendency to:

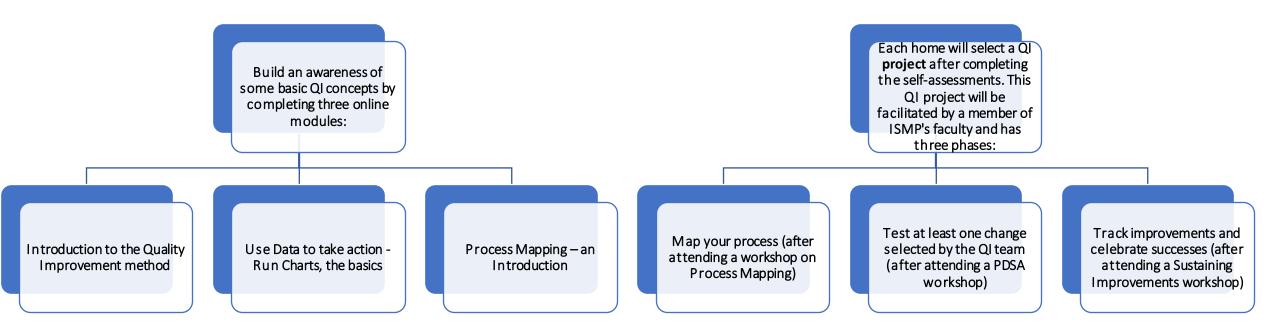
- Jump to default solutions
- Hold "other" teams responsible (Blame game)
- Rely on opinions rather than data

Elements of Quality Improvement – as a team:

- Define the issue and set a Goal (SMART criteria)
- Understand the issue (analyze data, map the process, identify improvement opportunities)
- Brainstorm and test solutions
- Make the changes stick



Quality Improvement (QI)







- Establish a Med Safety Team (if not already in place), including residents and family members.
- Ensure that at least one member of the Med Safety Team attends the free workshops and webinars throughout the 6-month period.
 Additional Home participants are encouraged.
- Facilitate monthly Med Safety Team meetings at the Home to advance the learn, share, and act activities within the initiative
- Develop, implement, and evaluate a QI project to improve medication safety at the Home



Innovator Home Program Guide



- Homes will complete the required selfassessments worksheets to help the Home identify important and relevant medication safety opportunities for improvement
- Homes will be provided with <u>Innovator Home</u> <u>Calendar</u> for dates of worksheets submission and workshops
- Innovator Home Program Guide that includes 5 key components of the program, all required self -assessment worksheets, and important dates will be provided to Homes



Online Innovator Homes Calendar

- Incident Analysis Workshops
- Monthly Sharing and Learning Meeting for Innovator Homes
- Quarterly Provincial Sharing and Learning Webinars
- QI Workshops

Innovator Home Program Important Dates

Timing	Activities
May 2024	Innovator Home Registration Deadline: May 1, 2024
	Innovator Home Program Launch Webinar: May 8, 2024
	Incident Analysis Workshop: May 30, 2024 9AM-3PM
	 Complete the core medication safety indicator worksheet (from January 1st, 2024,
	to March 31, 2024.) and submit by May 31, 2024
June 2024	Monthly Sharing and Learning Meeting for Innovator Homes: June 5, 2024
	V Quarterly Provincial Sharing and Learning Webinars: June 19, 2024
	Incident Analysis Workshop: June 6, 2024 9AM-3PM
	Incident Analysis Workshop: June 13, 2024 9AM-3PM
July 2024	Monthly Sharing and Learning Meeting for Innovator Homes: July 3, 2024
	√ Complete the core medication safety indicator worksheet (from April 1 st , 2024, to
	June 30, 2024.) and submit by July 17, 2024
	All self-assessment worksheets to complete and submit by July 17, 2024
	V Complete a medication incident analysis and submit by July 17, 2024
	All Homes to select a QI Project by July 31, 2024
August 2024	V QI Workshop 1: August 7, 2024 1PM-3PM
-	V QI Workshop 1 Worksheets to be completed and submitted by August 22, 2024
September	V QI Workshop 2: September 11, 2024 1PM-3PM
2024	Quarterly Provincial Sharing and Learning Webinars: September 18, 2024
2024	V QI Workshop 2 Worksheets to be completed and submitted by September 19,
	2024
October	V Combined launch webinar for new group of Innovator Homes and final monthly
2024	sharing and learning webinar for first group of Innovator Homes: October 3, 2024
	√ Complete the core medication safety indicator worksheet (from July 1 st , 2024, to
	September 30, 2024.) and submit by October 31, 2024
November	Monthly Sharing and Learning Meeting for New Innovator Homes: November 6,
2024	2024
December	Monthly Sharing and Learning Meeting for Innovator Homes: December 4, 2024
2024	Quarterly Provincial Sharing and Learning Webinars: December 18, 2024
January	Monthly Sharing and Learning Meeting for Innovator Homes: January 8, 2025
2025	
2025	
February	Monthly Sharing and Learning Meeting for Innovator Homes: February 5, 2025
2025	,
2025	
March 2025	V Celebration and Provincial Quarterly Webinar: March 19, 2025
	-



-

Feedback from Trailblazer Homes Transitioning to Innovator Homes!

"Participating in the trailblazers programming provided us the opportunity to develop a change project that was focused and targeted. The help of a project manager (Melissa), kept us accountable to the work we wanted to do. Often other priorities can negatively impact the progress but using the tools and schedules that Melissa provided kept the team focused and successful. "

Elizabeth Marinelli MN, RN Director of Care Anson Place Care Centre



Mary Kate, Director of Care at Midland Gardens Care Community







Your designated ISMP Canada Coach will contact you shortly to arrange first meeting with you and members of your Med Safety Team!











